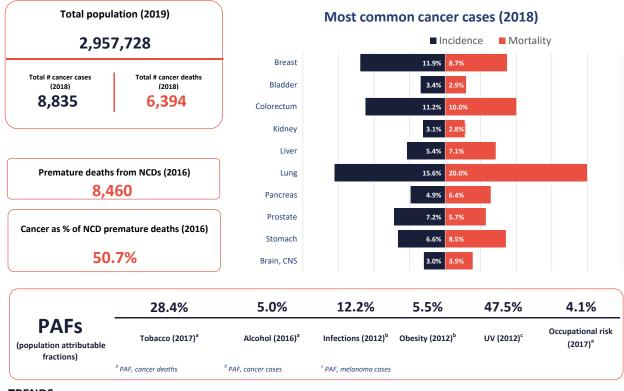
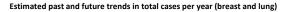
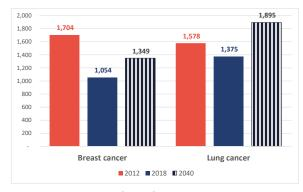
ARMENIA

BURDEN OF CANCER



TRENDS

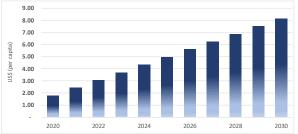




INVESTMENT CASE (2019)

*Upper middle income

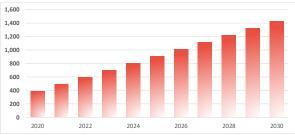
At this income level, investing in a package of essential services and scaling-up coverage will: Costs per year



Probability of premature death from cancer per year



Projected lives saved per year



ARMENIA

Cancer Country Profile 2020

HEALTH SYSTEM CAPACITY

° per 10,000 cancer patients			
Availability of population-based cancer registry (PBCR)**	2019	Registration activity	
Quality of mortality registration***	2007-2016	High	
# of external beam radiotherapy (photon,electron) ^a	2019	3.4	
# of mammographs ^a	2020	7.9	
# of CT scanners ^a	2020	37.4	
# of MRI scanners ^a	2020	13.6	
# of PET or PET/CT scanners ^a	2020	1.1	

per 10,000 cancer patients		
Available staff in Ministry of Health who		
dedicates significant proportion of their	2019	yes
time to cancer		
# of radiation oncologist ^a	2019	n/a
# of medical physicist ^a	2019	5.7
# of surgeons ^a	2014	1144.3
# of radiologist ^a	2019	305.6
# of nuclear medicine physician ^a	2019	7.9
# of medical & pathology lab scientists ^a	n/a	n/a

FORMULATING RESPONSE

Integrated NCD plan	2019	operational	# Public cancer centres per 10,000 cancer patients	2019	n/a
NCCP (including cancer types)	2019	n/a	Early detection programme/ guidelines for 4 cancers (breast, cervix, colon, childhood)	2019	3 cancer(s)
MPOWER measures fully implemented and achieved	2018	1	Pathology services	2019	generally available
Cancer management guidelines	2019	yes	Bone marrow transplantation capacity	2019	generally not available
Palliative care included in their operational, integrated NCD plan	2019	yes	Palliative care availability: community/home-based care	2019	generally not available
# of treatment services (surgery, radiotherapy, chemotherapy)	2019	2	Availability of opioids* for pain management	2015-2017	29
Breast cancer screening program	2019	yes	*Defined daily doses for statistical purposes (S-DDD) per miliion inhabitants per day		
Breast cancer screening program: Starting age, target population	2019	30			

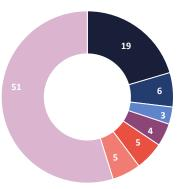
GLOBAL INITIATIVES

Elimination of Cervical Cancer		
HPV vaccination programme coverage	2018	2
Cervical cancer screening	2019	yes
Screening programme type	2019	organised
Screening programme method	2019	PAP smear
Screening participation rates	2019	10%-50%
Early detection programme/guidelines	2019	yes
Defined referral system	2019	yes

Global Initiative for Childhood Cancer

2020	93
2019	yes
2019	yes
	2019

Annual cancer cases (0-14 years old)



Acute lymphoid leukaemia

- Hodgkin lymphoma
- Burkitt lymphoma
- CNS, low grade tumours
- Retinoblastoma
- Wilms tumour
- Other childhood cancer

**The incidence estimates for this country have a high degree of uncertainty because they are not based on population based cancer registry