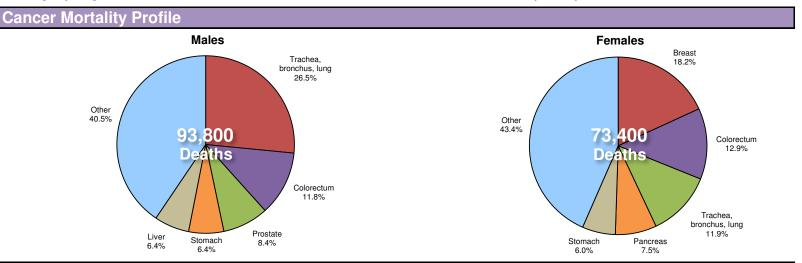
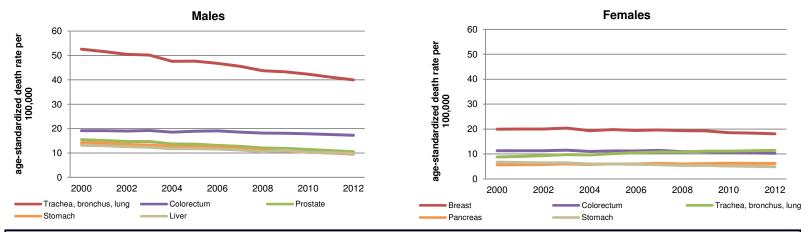
Italy

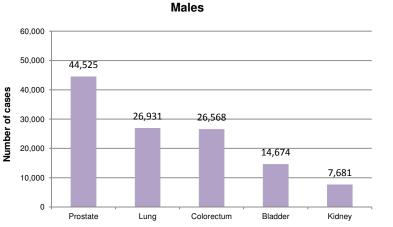
Total population: 60,885,000 Income group: High Total deaths: 573,000 Life expectancy at birth: Total:83 Males:80 Females:85



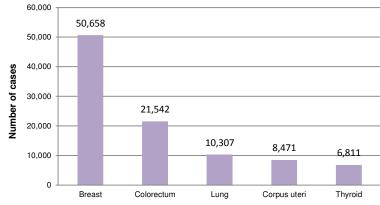
Age-Standardized Cancer Mortality Trends







Females



Adult Risk Factors

| | Males | Females | Total |
|--|-------|---------|-------|
| Current tobacco smoking (2011) | 31.2% | 18.4% | 24.6% |
| Total alcohol per capita consumption, in litres of pure alcohol (2010) | 9.7 | 3.9 | 6.7 |
| Physical inactivity (2010) | 30.0% | 41.3% | 35.9% |
| Obesity (2014) | 22.5% | 24.8% | 23.7% |
| Household solid fuel use (2012) | - | - | 0.0% |

| Cancer Plans, Monitoring and Surveillance | | |
|---|------------------|--|
| Has an operational cancer policy/strategy/action plan | Yes | |
| Has a cancer registry | Yes | |
| Scope | Population-based | |
| Coverage | Subnational | |
| Last year of data | 2010 | |
| | | |

Cancer Primary Prevention Policies

| Tobacco control | | |
|---|---|--|
| Has an operational policy, strategy or action plan to reduce the burden of tobacco use | Yes | |
| Smoke-free legislation | Data not categorized | |
| Tobacco dependence treatment | NRT and/or some cessation services (at least one of which is cost-covered | |
| Warning labels | Medium size warnings missing some appropriate characteristics OR large warnings missing many appropriate characteristics | |
| Bans on advertising, promotion and sponsorship | Ban on national television, radio and print media as well as on some but no all other forms of direct and/or indirect advertising | |
| Tobacco taxes | >75% of retail price is tax* | |
| Overweight and obesity prevention and control | | |
| Has an operational policy, strategy or action plan for reducing overweight/obesity | Yes | |
| Physical inactivity prevention and control | | |
| Has an operational policy, strategy or action plan to reduce physical inactivity and/or promote physical activity | Yes | |
| Harmful use of alcohol prevention and control | | |
| Has an operational policy, strategy or action plan to reduce the harmful use of alcohol | Yes | |
| National immunization | | |
| Human Papillomavirus vaccination schedule | 12 years, +1-2 months, +6 months | |
| Hepatitis B vaccination schedule | 3 months, +5-6 months, +11-13 months | |
| Hepatitis B vaccination coverage, infants | 97% | |
| Cancer Screening and Early Detection | | |
| Cervical cancer | | |
| Cervical cytology (PAP) | Generally available at the public primary health care level | |
| Acetic acid visualization (VIA) | Generally available at the public primary health care level | |

| Bowel cancer screening by exam or colonoscopy | Generally available at the public primary health care level | | |
|--|---|--|--|
| Cancer Treatment and Palliative Care | | | |
| Radiotherapy | Generally available in the public health system | | |
| Total high energy teletherapy units / million inhabitants | 6.4 | | |
| Number of radiotherapy centres | 171 | | |
| Number of radiation oncologists | 1218 | | |
| Chemotherapy (medicines not specified) | Generally available in the public health system | | |
| Oral morphine (formulation not specified) | Generally available in the public health system | | |
| Non-methadone morphine equivalent consumption per cancer death (mg) | 24,286.7 | | |
| Community/home care for people with advanced stage cancer and other NCDs | Generally available | | |

Generally available at the public primary health care level

Generally available at the public primary health care level

Generally available at the public primary health care level

* Indicates highest possible level of achievement

Breast cancer

Mammogram

Colorectal cancer

Breast palpation / clinical breast exam (CBE)

Faecal occult blood test or faecal immunological test

World Health Organization - Cancer Country Profiles, 2014.