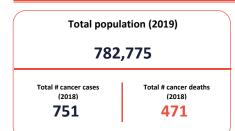
# **GUYANA**

#### **BURDEN OF CANCER**

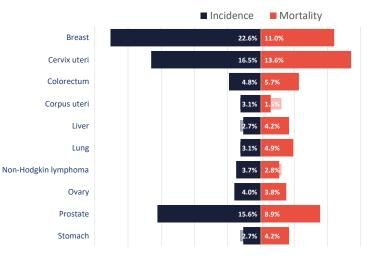


Premature deaths from NCDs (2016)
2.479

Cancer as % of NCD premature deaths (2016)

13.8%

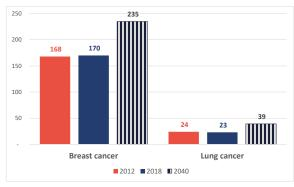
## Most common cancer cases (2018)



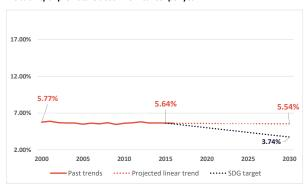


## **TRENDS**

#### Estimated past and future trends in total cases per year (breast and lung)

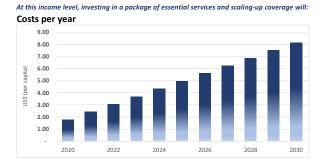


## Probability of premature death from cancer per year

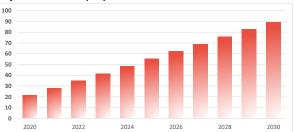


## **INVESTMENT CASE (2019)**

\*Upper middle income









## **HEALTH SYSTEM CAPACITY**

<sup>a</sup> per 10,000 cancer patients			
Availability of population-based cancer	2019	PBCR	WORKFORCE
registry (PBCR)**			<sup>a</sup> per 10,000 cancer patients Available staff in Mi
Quality of mortality registration***	2007-2016	Medium	dedicates significant time to cancer
# of external beam radiotherapy	2019	13.3	# of radiation oncol
(photon,electron) <sup>a</sup>	2019	15.5	# of medical physici
# of mammographs <sup>a</sup>	2020	53.3	# of surgeons <sup>a</sup>
# of CT scanners <sup>a</sup>	2020	66.6	# of radiologist <sup>a</sup>
# of MRI scanners <sup>a</sup>	2020	26.6	# of nuclear medicing
# of PET or PET/CT scanners <sup>a</sup>	2020	0.0	# of medical & path

WORKFORCE		
° per 10,000 cancer patients  Available staff in Ministry of Health who		
dedicates significant proportion of their time to cancer	2019	yes
# of radiation oncologist <sup>a</sup>	2019	13.3
# of medical physicist <sup>a</sup>	2019	13.3
# of surgeons <sup>a</sup>	2014	599.2
# of radiologist <sup>a</sup>	2019	133.2
# of nuclear medicine physician <sup>a</sup>	2019	0.0
# of medical & pathology lab scientists <sup>a</sup>	2018	n/a

## FORMULATING RESPONSE

Integrated NCD plan	2019	operational
NCCP (including cancer types)	2019	n/a
MPOWER measures fully implemented and achieved	2018	3
Cancer management guidelines	2019	no
Palliative care included in their operational, integrated NCD plan	2019	no
# of treatment services (surgery, radiotherapy, chemotherapy)	2019	0
Breast cancer screening program	2019	no
Breast cancer screening program: Starting age, target population	2019	n/a

# Public cancer centres per 10,000 cancer patients	2019	13.3
Early detection programme/ guidelines for 4 cancers (breast, cervix, colon, childhood)	2019	0 cancer(s)
Pathology services	2019	generally not available
Bone marrow transplantation capacity	2019	generally not available
Palliative care availability: community/home-based care	2019	generally not available
Availability of opioids* for pain management	2015-2017	92

<sup>\*</sup>Defined daily doses for statistical purposes (S-DDD) per miliion inhabitants per day

#### **GLOBAL INITIATIVES**

<b>Elimination of Cervical Cancer</b>		
HPV vaccination programme coverage	2018	9
Cervical cancer screening	2019	yes
Screening programme type	2019	organised
Screening programme method	2019	visual inspection
Screening participation rates	2019	10%-50%
Early detection programme/guidelines	2019	no
Defined referral system	2019	yes

## **Global Initiative for Childhood Cancer**

Annual cancer cases (0-14 years old)	2020	30
Early detection programme/guidelines	2019	no
Defined referral system	2019	yes

Annual cancer cases (0-14 years old)

