

### **BURDEN OF CANCER**

Total population (2019)

126,860,299

Total # cancer cases (2018) **883,395** 

Total # cancer deaths (2018)
409,399

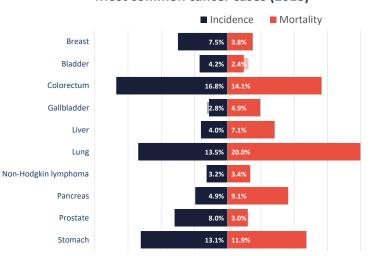
Premature deaths from NCDs (2016)

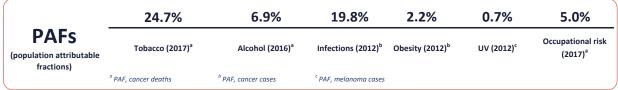
179,185

Cancer as % of NCD premature deaths (2016)

55.2%

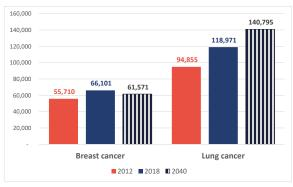
# Most common cancer cases (2018)



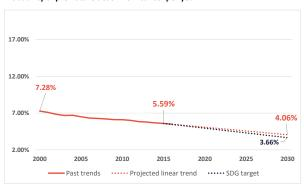


# **TRENDS**

# Estimated past and future trends in total cases per year (breast and lung)




# Probability of premature death from cancer per year



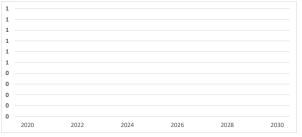
# **INVESTMENT CASE (2019)**

\*High income

At this income level, investing in a package of essential services and scaling-up coverage will.



#### Projected lives saved per year





### HEALTH SYSTEM CAPACITY

per 10,000 cancer patients					
Availability of population-based cancer registry (PBCR)**	2019	High quality PBCR	WORKFORCE		
			<sup>o</sup> per 10,000 cancer patients  Available staff in Ministry of Health who		
Quality of mortality registration***	2007-2016	High	dedicates significant proportion of their time to cancer	2019	yes
# of external beam radiotherapy	2019 10.5	40.5	# of radiation oncologist <sup>a</sup>	2019	n/a
(photon,electron) <sup>a</sup>		10.5	# of medical physicist <sup>a</sup>	2019	10.8
# of mammographs <sup>a</sup>	2020	47.4	# of surgeons <sup>a</sup>	2013	240.8
# of CT scanners <sup>a</sup>	2020	153.6	# of radiologist <sup>a</sup>	2019	97.5
# of MRI scanners <sup>a</sup>	2020	74.6	# of nuclear medicine physician <sup>a</sup>	2019	30.6
# of PET or PET/CT scanners <sup>a</sup>	2020	4.2	# of medical & pathology lab scientists <sup>a</sup>	n/a	n/a

## FORMULATING RESPONSE

Integrated NCD plan	2019	operational
NCCP (including cancer types)	2019	operational
MPOWER measures fully implemented and achieved	2018	0
Cancer management guidelines	2019	don't know
Palliative care included in their operational, integrated NCD plan	2019	no
# of treatment services (surgery, radiotherapy, chemotherapy)	2019	3
Breast cancer screening program	2019	yes
Breast cancer screening program: Starting age, target population	2019	40

# Public cancer centres per 10,000 cancer patients	2019	n/a
Early detection programme/ guidelines for 4 cancers (breast, cervix, colon, childhood)	2019	0 cancer(s)
Pathology services	2019	generally available
Bone marrow transplantation capacity	2019	generally available
Palliative care availability: community/home-based care	2019	generally available
Availability of opioids* for pain management	2015-2017	1227

<sup>\*</sup>Defined daily doses for statistical purposes (S-DDD) per miliion inhabitants per day

### **GLOBAL INITIATIVES**

Elimination of Cervical Cancer		
HPV vaccination programme coverage	2018	0.3
Cervical cancer screening	2019	yes
Screening programme type	2019	organised
Screening programme method	2019	PAP smear
Screening participation rates	2019	10%-50%
Early detection programme/guidelines	2019	don't know
Defined referral system	2019	don't know

# **Global Initiative for Childhood Cancer**

Annual cancer cases (0-14 years old)	2020	2186
Early detection programme/guidelines	2019	don't know
Defined referral system	2019	don't know

Annual cancer cases (0-14 years old)

