

BURDEN OF CANCER

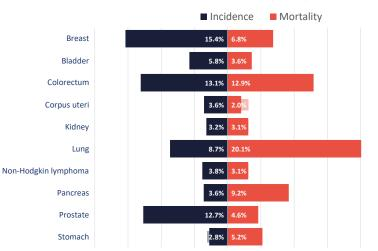


Premature deaths from NCDs (2016)
768

Cancer as % of NCD premature deaths (2016)

49.2%

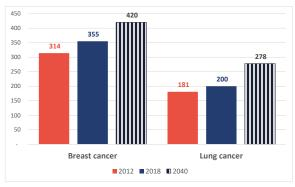
Most common cancer cases (2018)



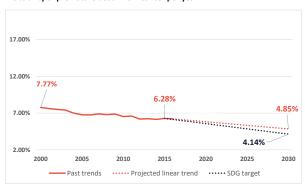


TRENDS

Estimated past and future trends in total cases per year (breast and lung)



Probability of premature death from cancer per year



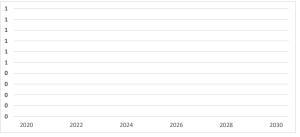
INVESTMENT CASE (2019)

*High income

At this income level, investing in a package of essential services and scaling-up coverage will.



Projected lives saved per year



yes

17.3

17.3

927.6

167.7

21.7 n/a

2019

2019

2019

2014

2019

2019



HEALTH SYSTEM CAPACITY

per 10,000 cancer patients			
Availability of population-based cancer	2019	High quality PBCR	WORKFORCE
registry (PBCR)**			^o per 10,000 cancer patients Available staff in Ministry of Health who
Quality of mortality registration***	2007-2016	High	dedicates significant proportion of their
			time to cancer
f of external beam radiotherapy	2019 13.0	# of radiation oncologist ^a	
(photon,electron) ^a		13.0	# of medical physicist ^a
f of mammographs ^a	2020	69.4	# of surgeons ^a
f of CT scanners ^a	2020	39.0	# of radiologist ^a
of MRI scanners ^a	2020	21.7	# of nuclear medicine physician ^a
of PET or PET/CT scanners ^a	2020	8.7	# of medical & pathology lab scientists ^a

FORMULATING RESPONSE

Integrated NCD plan	2019	operational
NCCP (including cancer types)	2019	operational
MPOWER measures fully implemented and achieved	2018	3
Cancer management guidelines	2019	yes
Palliative care included in their operational, integrated NCD plan	2019	no
# of treatment services (surgery, radiotherapy, chemotherapy)	2019	3
Breast cancer screening program	2019	yes
Breast cancer screening program: Starting age, target population	2019	50

# Public cancer centres per 10,000 cancer patients	2019	4.3
Early detection programme/ guidelines for 4 cancers (breast, cervix, colon, childhood)	2019	3 cancer(s)
Pathology services	2019	generally available
Bone marrow transplantation capacity	2019	generally not available
Palliative care availability: community/home-based care	2019	generally available
Availability of opioids* for pain management	2015-2017	495

^{*}Defined daily doses for statistical purposes (S-DDD) per miliion inhabitants per day

GLOBAL INITIATIVES

Elimination of Cervical Cancer		
HPV vaccination programme coverage	2018	80.9
Cervical cancer screening	2019	yes
Screening programme type	2019	organised
Screening programme method	2019	PAP smear
Screening participation rates	2019	don't know
Early detection programme/guidelines	2019	yes
Defined referral system	2019	no

Global Initiative for Childhood Cancer

Annual cancer cases (0-14 years old)	2020	10
Early detection programme/guidelines	2019	no
Defined referral system	2019	no

Annual cancer cases (0-14 years old)

