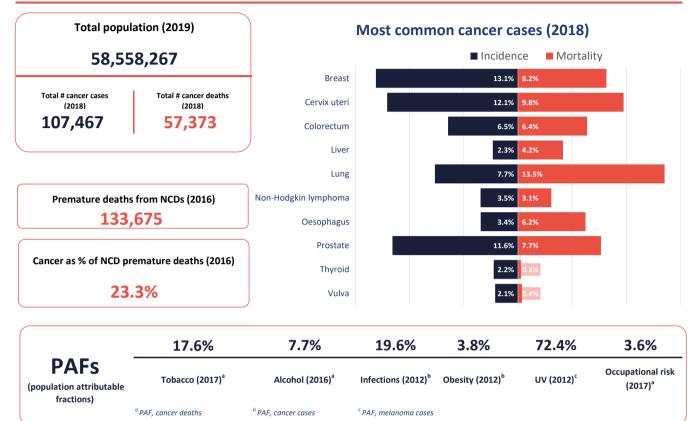
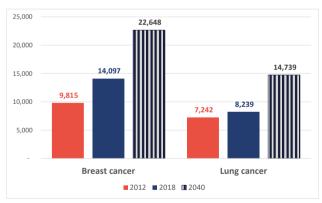
SOUTH AFRICA

BURDEN OF CANCER



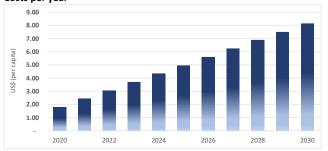
TRENDS



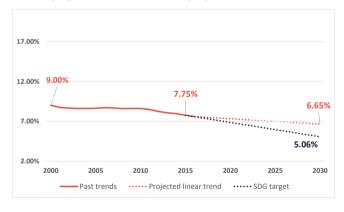
Estimated past and future trends in total cases per year (breast and lung)

*Upper middle income

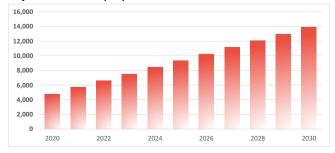
At this income level, investing in a package of essential services and scaling-up coverage will: Costs per year



Probability of premature death from cancer per year



Projected lives saved per year



INVESTMENT CASE (2019)

SOUTH AFRICA

HEALTH SYSTEM CAPACITY

Availability of population-based cancer registry (PBCR)**	2019	High quality PBCR	
Quality of mortality registration***	2007-2016	Medium	
# of external beam radiotherapy (photon,electron) ^a	2019	9.0	
# of mammographs ^a	2020	27.1	
# of CT scanners ^a	2020	28.6	
# of MRI scanners ^a	2020	14.3	
# of PET or PET/CT scanners ^a	2020	1.3	

Cancer Country Profile 2020

³ per 10,000 cancer patients Available staff in Ministry of Health who		
dedicates significant proportion of their time to cancer	2019	yes
# of radiation oncologist ^a	2019	n/a
# of medical physicist ^a	2019	17.2
# of surgeons ^a	2014	321.3
# of radiologist ^a	2019	60.5
# of nuclear medicine physician ^a	2019	6.0
# of medical & pathology lab scientists ^a	2015	13.9

FORMULATING RESPONSE

Integrated NCD plan	2019	operational
NCCP (including cancer types)	2019	operational
MPOWER measures fully implemented and achieved	2018	0
Cancer management guidelines	2019	yes
Palliative care included in their operational, integrated NCD plan	2019	yes
# of treatment services (surgery, radiotherapy, chemotherapy)	2019	3
Breast cancer screening program	2019	yes
Breast cancer screening program: Starting age, target population	2019	40

# Public cancer centres per 10,000 cancer patients	2019	1.2
Early detection programme/ guidelines for 4 cancers (breast, cervix, colon, childhood)	2019	2 cancer(s)
Pathology services	2019	generally available
Bone marrow transplantation capacity	2019	don't know
Palliative care availability: community/home-based care	2019	generally available
Availability of opioids* for pain management	2015-2017	475

*Defined daily doses for statistical purposes (S-DDD) per miliion inhabitants per day

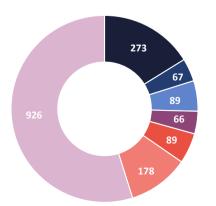
GLOBAL INITIATIVES

Elimination of Cervical Cancer			
HPV vaccination programme coverage	2018	57.4	
Cervical cancer screening	2019	yes	
Screening programme type	2019	opportunistic	
Screening programme method	2019	PAP smear	
Screening participation rates	2019	>50% and <70%	
Early detection programme/guidelines	2019	yes	
Defined referral system	2019	yes	

Global Initiative for Childhood Cancer

Annual cancer cases (0-14 years old)	2020	1688
Early detection programme/guidelines	2019	no
Defined referral system	2019	no

Annual cancer cases (0-14 years old)



Acute lymphoid leukaemia

- Hodgkin lymphoma
- Burkitt lymphoma
- CNS, low grade tumours
- Retinoblastoma
- Wilms tumour
- Other childhood cancer